A-FRAME BARRICADES

Two Options: Both great for crowd control and road closures

OMNI[™] A-FRAME BARRICADE



- Versatile, accepts many types of boards
 - Plasticade® I-Beam boards
 - Plasticade[®] 1" x 8" boards (Type III boards)
 - other plastic boards (I-Beams, thin rails, panels)
 - wood boards
- 20% heavier than Plasticade® A-Frame
 - solid wall design
- Customize nameplate with your name or logo
- Stacking lugs
 - make transportation and storage easy
- Flashing light mounting receptacle on leg
- Use with one board or two
- Sold in sets or as component parts

PLASTICADE® A-FRAME BARRICADE



- Accepts only Plasticade® I-Beam boards
- Molded hollow
 - may be weighed internally with dry sand
- Stacking lugs
 - make transportation and storage easy
- Flashing light mounting receptacle on leg
- Use with one board or two
- Sold in sets or as component parts



I-Beam Board

I-Beam Boards have a unique design that adds to the rigidity of the unit. The recessed area for sheeting helps to protect the sheeting from damage.

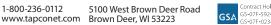


1"x 8" Board

1" x 8" Boards are a hollow core extruded design. Internal walls provide lightweight strength and durability.

TF034

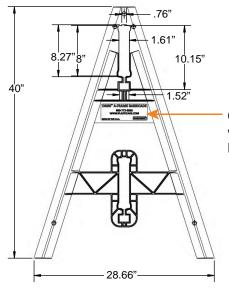






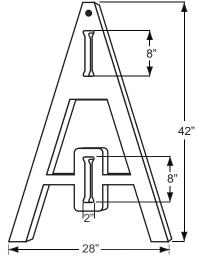
A-FRAME BARRICADES

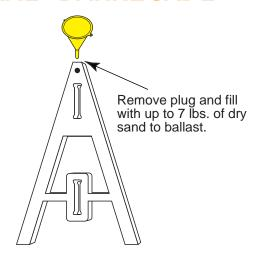
OMNI[™] A-FRAME BARRICADE

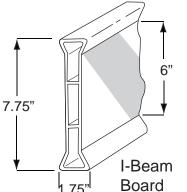


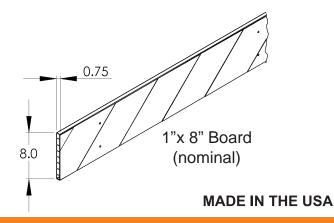
Customize the Omni™A-Frame Leg with molded-in name or logo. Nameplate area is 7.38"W x 2.6"H

PLASTICADE®A-FRAME BARRICADE









Omni [™] Specs	
Composition	High Density Polyethylene
Dimensions	40"H x 28.6"W
Color	White, custom colors available
Weight	6 lbs.
Available I-Beam Board Lengths	6' 8' 10'
Available 1" x 8" Board Lengths	4', 6', 8' 10', 12'

Plasticade® Specs	
Composition	High Density Polyethylene
Dimensions	42″H x 28″W
Color	White
Weight	5 lbs.
Available I-Beam Board Lengths	6' 8' 10'





